

Printables for "Memory (Make 10, 10 frames)"

KNPIG ID # S 2210.2 - BLUF

This file contains printables for two students.

For each additional pair of students print 1 new activity file.

- Ten Frame Cards Zero (0): 4 Cards.
- Ten Frame Cards One (1): 4 Cards.
- Ten Frame Cards Two (2): 4 Cards.
- Ten Frame Cards Three (3): 4 Cards.
- Ten Frame Cards Four (4): 4 Cards.
- Ten Frame Cards Five (5): 4 Cards.
- Ten Frame Cards SIx (6): 4 Cards.
- Ten Frame Cards Seven (7): 4 Cards.
- Ten Frame Cards Eight (8): 4 Cards.
- Ten Frame Cards Nine (9): 4 Cards.
- Ten Frame Cards Ten (10): 4 Cards.

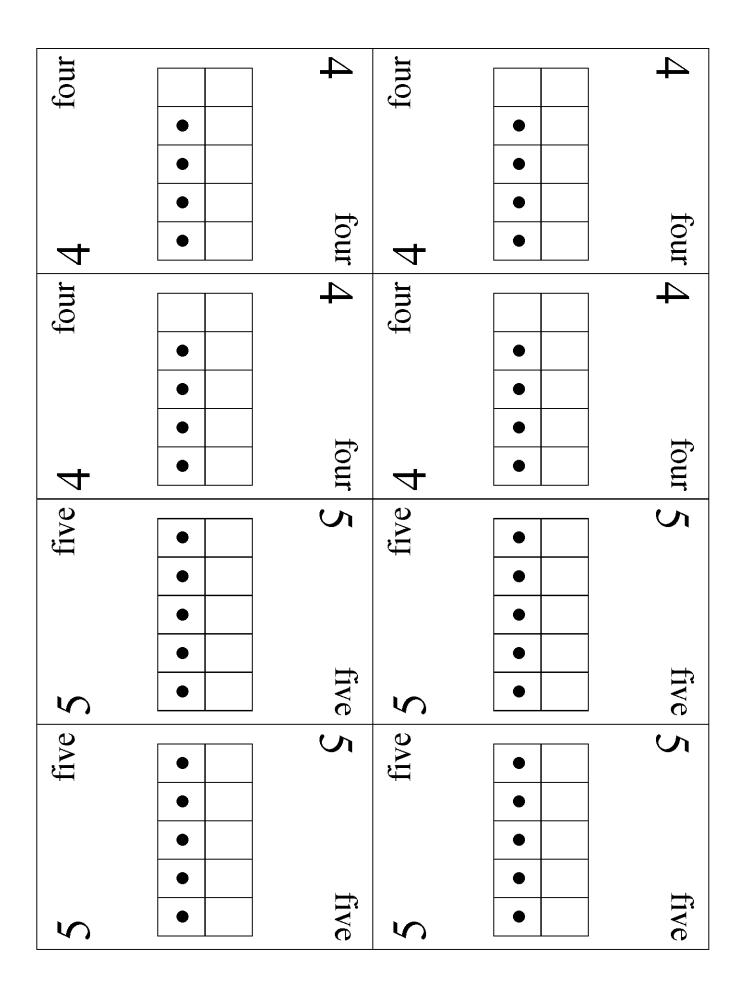
Teacher Notes: Make 10 Memory- Shuffle 2 sets of ten frame cards. Place cards in an equal array (face-down). Students choose 2 cards to turn over and decide whether the 2 cards make 10. If the cards make 10, the student keeps them. If not the cards are turned back over and play continues to the next player. The game is over when all cards are matched.

1 01	one 1	one 0	0 zero 0	0	zero
one	one 1	_	0 zero	zero 0	0
1 01	one 1	one	0 zero 0	0	zero
	•				
one	one 1	1	0 zero	zero 0	0

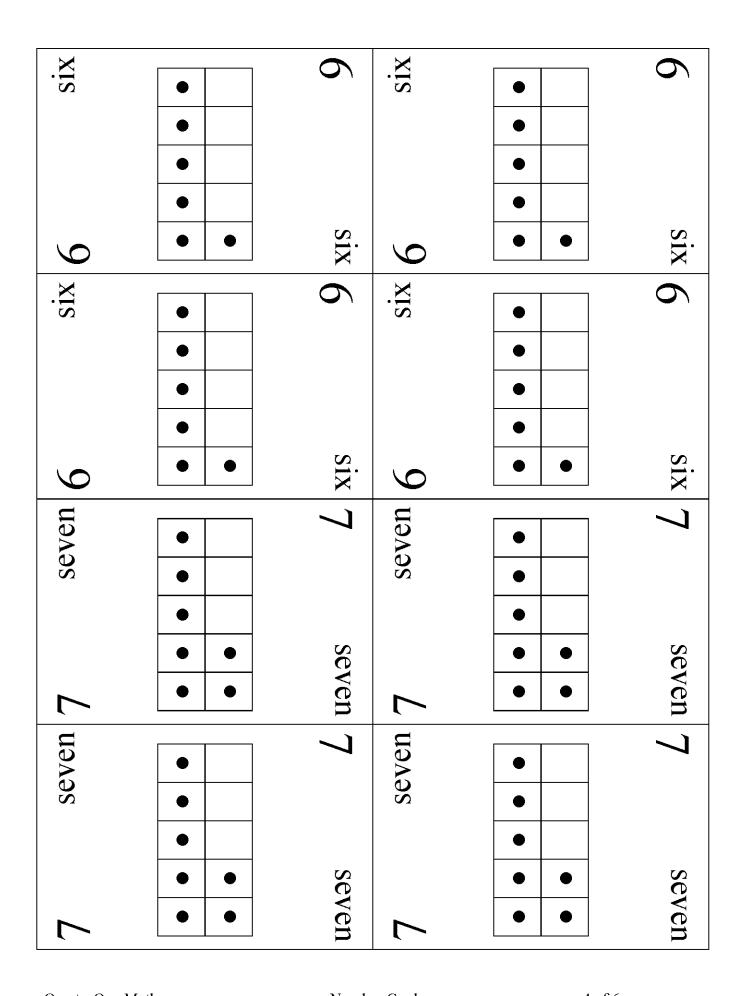
One-to-One Math Number Cards page 1 of 6

3	three	3	three 2		two 2	2	two
•		•				•	
three	\mathcal{S}	three 3	\Im	two 3	2	two 2	2
∞	three 3		three 2		two 2		two
•		•		•		•	
three	S	three 3	ω	two 3	7	two	2

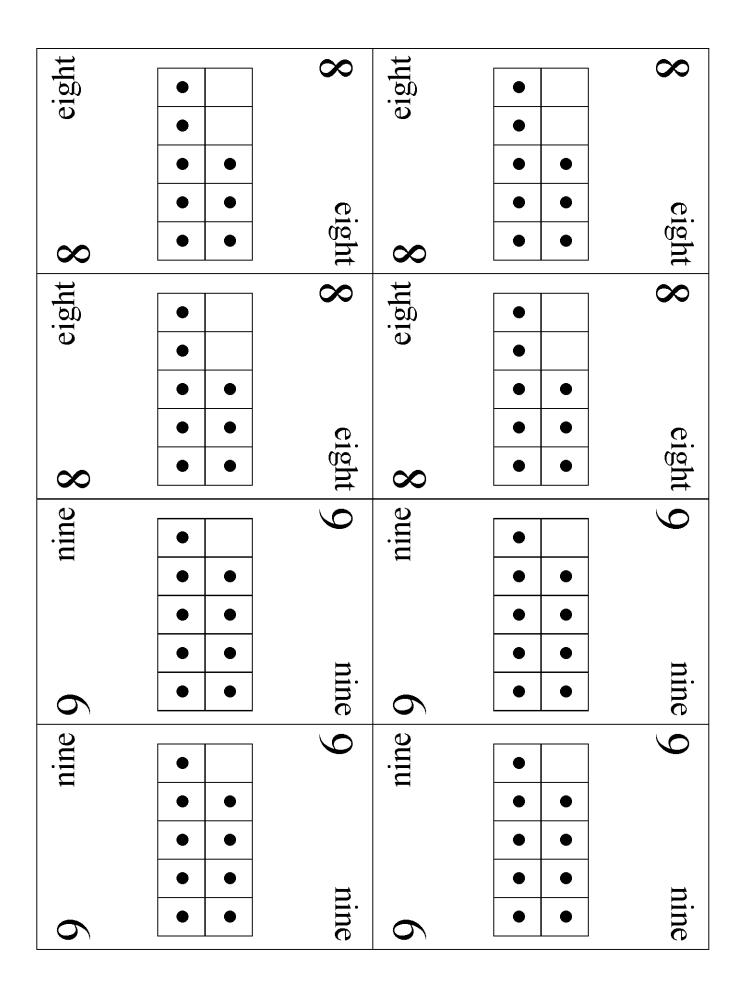
One-to-One Math Number Cards page 2 of 6



One-to-One Math Number Cards page 3 of 6



One-to-One Math Number Cards page 4 of 6



One-to-One Math Number Cards page 5 of 6

10 ten	10 ten
10 ten	10 ten
• •	
10 ten	10 ten

One-to-One Math Number Cards page 6 of 6