

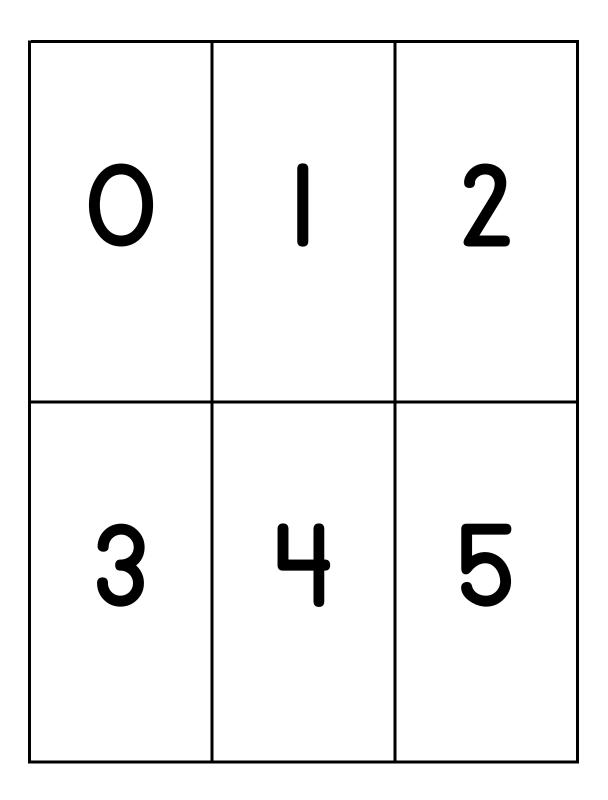
## Printables for "Fill the Pocket (sums to 20)"

## KNPIG ID # S 2203.5 – PINK


This file contains printables for a small group of students.

- Numeral Cards 33 cards in total (3 sets): numbered 0-10.
- Example Page How to set up game board with pockets.


**Teacher Notes:** Observe how students decide where to place pairs. If desired, load the deck with extra 9 & 10 cards. Two pockets can be made by sealing a letter sized envelope and cutting in half. Tape pockets to large poster board to create the game board.



<u>6</u>	7	8
9	ΙΟ	



<u>6</u>	7	8
9	ΙΟ	



<u>6</u>	7	8
9	ΙΟ	

This is an example of a Fill the Pockets Game board. This particular board is used for the game described in activity S 203.1. Adjust the number of pockets and pocket labels as described in the activity directions.

